

Peso Moderate Fund

Objective

The Peso Moderate Fund aims to achieve capital appreciation over the medium term by investing primarily in equities and in some fixed income securities

Client Suitability

This Fund is suitable for individuals willing to accept moderate risk for their investment in exchange for moderate growth. Generally, these individuals are willing to accept some losses on capital as long as the expected return over the medium to long-term is significantly higher.

Fund Manager

The Peso Moderate Fund is managed by the Trust and Investments Group of BDO Unibank, Inc. (BDO), which is the financial services flagship of the SM Group of Companies, one of the most successful conglomerates spanning retail, mall operations, property, banking, hotels, convention and leisure facilities.

Today, BDO is multi-awarded by various leading financial institutions, which include Finance Asia, Alpha Southeast Asia, The Banker, The Asset, Asia Money, and the Asia CEO Awards.

FUND INFORMATION

July 1, 2013 Inception Date: Fund Manager: **BDO Trust & Investments Group** Currency: Philippine Peso (PHP) Valuation Schedule1: Daily Net Asset Value Per Unit (NAVPU): 1.02520 Lowest NAVPU (Mar. 19, 2020) 0.81570 Highest NAVPU (Jun. 07, 2017) 1.34890 Year to Date Return: 1 44% Return Since Inception (from Jul. 1, 2013) 2.52% Year on Year Return: 2.29%

Peso Moderate Fund NAVPU

150
135
120
105
090
075

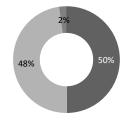
¹The NAVPU of the Fund is computed daily beginning January 2014.

PORTFOLIO COMPOSITION




Cash and Cash

Equivalents



PORTFOLIO MIX



5% 5% 5% 4% 4% 3% 2% 2%



■ PLDT
■ UNIVERSAL ROBINA CORPORATION
■ Short Term Deposits
■ Others



Peso Aggressive Fund

Objective

The Peso Aggressive Fund seeks capital growth over the medium to long-term by investing in a selection of exchange-listed equities.

Client Suitability

This Fund is suitable for individuals willing to accept high risk and volatility for their investment in expectation of higher growth potential. In the same light, these individuals are prepared to accept losses on their capital in order to maximize returns over the medium to long-term.

Fund Manager

The Peso Aggressive Fund is managed by the Trust and Investments Group of BDO Unibank, Inc. (BDO), which is the financial services flagship of the SM Group of Companies, one of the most successful conglomerates spanning retail, mall operations, property, banking, hotels, convention and leisure facilities.

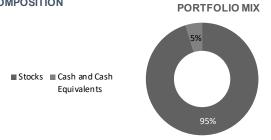
Today, BDO is multi-awarded by various leading financial institutions, which include Finance Asia, Alpha Southeast Asia, The Banker, The Asset, Asia Money, and the Asia CEO Awards.

FUND INFORMATION

Inception Date: July 1, 2013 Fund Manager: **BDO Trust & Investments Group** Currency: Philippine Peso (PHP) Valuation Schedule1: Daily 0.83840 Net Asset Value Per Unit (NAVPU): Lowest NAVPU (Mar. 19, 2020) 0.56500 Highest NAVPU (Jun. 07, 2017) 1.29530 Year to Date Return: 3.62% -16.16% Return Since Inception (from Jul. 1, 2013) Year on Year Return: ¹The NAVPU of the Fund is computed daily beginning January 2014.



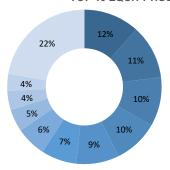
PORTFOLIO COMPOSITION



PORTFOLIO LIMITS

Fixed Income: 0% to 40% Listed Equities: 60% to 100%

TOP 10 EQUITY HOLDINGS



SM INVESTMENTS CORPORATION

■ BDO U NIBANK, INC.

■ INT'L CONTAINER TERMINAL SERVICES, INC.

 \blacksquare SM PRIME HOLDINGS, INC.

■ BANK OF THE PHILIPPINE ISLANDS

AYALA LAND, INC.

AYALA CORPORATION

■ METROPOLITAN BANK & TRUST COMPANY

■ PL DT

■ UNIVERSAL ROBINA CORPORATION

Other Equities



Peso Equity Index Fund

Objective

The Peso Equity Index Fund aims to provide a professionally managed portfolio seeking primarily capital growth over the medium to long-term by investing in stocks of companies comprising the Philippine Stock Exchange Composite Index (PSEi)

Client Suitability

-10.40%

This Fund is suitable for individuals willing to accept high risk and volatility for their investment in expectation of higher growth potential. In the same light, these individuals are prepared to accept losses on their capital in order to maximize returns over the medium to long-term.

Fund Manager

The Peso Equity Index Fund is managed by the Trust and Investments Group of BDO Unibank, Inc. (BDO), which is the financial services flagship of the SM Group of Companies, one of the most successful conglomerates spanning retail, mall operations, property, banking, hotels, convention and leisure facilities.

Today, BDO is multi-awarded by various leading financial institutions, which include Finance Asia, Alpha Southeast Asia, The Banker, The Asset, Asia Money, and the Asia CEO Awards.

FUND INFORMATION

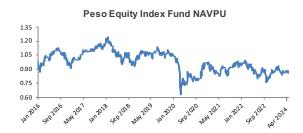
Inception Date:
Fund Manager:
Currency:
Valuation Schedule:
Net Asset Value Per Unit (NAVPU):
Lowest NAVPU (Mar. 19, 2020)
Highest NAVPU (Jan. 29, 2018)
Year to Date Return:

Return Since Inception (from Jan. 4, 2016)

Year on Year Return:

January 4, 2016 BDO Trust & Investments Group Philippine Peso (PHP) Daily 0.89600 0.63300 1.24080 4.19%

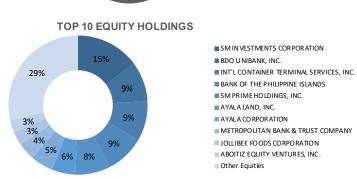
PORTFOLIO MIX



PORTFOLIO COMPOSITION









Peso Dragon Equity Fund

Objective

The Dragon Equity Fund aims to provide a professionally managed portfolio seeking primarily capital provide we the medium to long-term by investing in equities of companies such as but not limited to those owned an/or controlled by Chinese-Filipino businessmen listed in the Philippine Stock Exchange.

Client Suitability

This Fund is suitable for individuals willing to accept high risk and volatility for their investment in expectation of higher growth potential. In the same light, these individuals are prepared to accept losses on their capital in order to maximize returns over the medium to long-term.

Fund Manager

The Dragon Equity Fund is managed by the Trust and Investments Group of BDO Unibank, Inc. (BDO), which is the financial services flagship of the SM Group of Companies, one of the most successful conglomerates spanning retail, mall operations, property, banking, hotels, convention and leisure facilities.

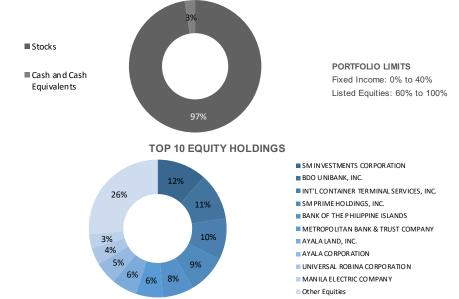
Today, BDO is multi-awarded by various leading financial institutions, which include Finance Asia, Alpha Southeast Asia, The Banker, The Asset, Asia Money, and the Asia CEO Awards.

FUND INFORMATION

Inception Date:	January 4, 2016
Fund Manager:	BDO Trust & Investments Group
Currency:	Philippine Peso (PHP)
Valuation Schedule:	Daily
Net Asset Value Per Unit (NAVPU):	1.11620
Lowest NAVPU (Mar. 19, 2020)	0.81540
Highest NAVPU (Jun. 01, 2017)	1.72170
Year to Date Return:	4.05%
Return Since Inception (from Jan. 4, 2016)	11.62%
Year on Year Return:	2.21%



PORTFOLIO COMPOSITION



PORTFOLIO MIX



Peso Conservative Fund

Objective

The Peso Conservative Fund aims for a high level of income with preservation of principal and maintenance of liquidity by investing in a combination of short-term and long-term fixed income securities.

Client Suitability

This Fund is suitable for individuals who prefer low risk and volatility and are willing to accept lower growth. Generally, these individuals are willing to accept some short-term fluctuations if the expected return on the investment is higher over the medium to long-term.

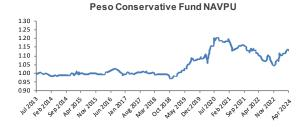
Fund Manager

The Peso Conservative Fund is managed by the Trust and Investments Group of BDO Unibank, Inc. (BDO), which is the financial services flagship of the SM Group of Companies, one of the most successful conglomerates spanning retail, mall operations, property, banking, hotels, convention and leisure facilities.

Today, BDO is multi-awarded by various leading financial institutions, which include Finance Asia, Alpha Southeast Asia, The Banker, The Asset, Asia Money, and the Asia CEO Awards.

FUND INFORMATION

I OND IN ORMATION	
Inception Date:	July 1, 2013
Fund Manager:	BDO Trust & Investments Group
Currency:	Philippine Peso (PHP)
Valuation Schedule ¹ :	Daily
Net Asset Value Per Unit (NAVPU):	1.11220
Lowest NAVPU (Oct. 18, 2018)	0.96610
Highest NAVPU (Aug. 19, 2020)	1.20970
Year to Date Return:	-3.51%
Return Since Inception (from Jul. 1, 2013)	11.22%
Year on Year Return:	-0.53%
¹ The NAVPLL of the Fund is computed daily beginning. January 2014	



¹The NAVPU of the Fund is computed daily beginning January 2014

PORTFOLIO COMPOSITION



■ Cash and Cash Equivalents

■ Corporate Bonds



PORTFOLIO LIMITS

Fixed Income: 100% Listed Equities: 0%

TOP 10 HOLDINGS

ISSUE	MATURITY	% OF PORTFOLIO
FXTN	3/22/28	7%
FXTN	11/24/42	6%
FXTN	9/15/32	6%
FXTN	12/16/35	6%
FXTN	7/22/31	5%
FXTN	5/4/27	4%
RETAIL TREAS. BOND	3/4/27	4%
RETAIL TREAS. BOND	5/19/29	4%
RETAIL TREAS. BOND	10/13/29	4%
FXTN	8/17/33	3%



Dollar Conservative Fund

Objective

The Dollar Conservative Fund aims for capital preservation and income generation from higher yielding short to medium-term bond investments and other similar fixed income securities with a portfolio weighted average life of more than one (1) year.

Client Suitability

This Fund is suitable for individuals who rnis rund is suitable for innoviousle who prefer low risk and volatility and are willing to accept lower growth. Generally, these individuals are willing to accept some short-term fluctuations if the expected return on the investment is higher over the medium to long-term.

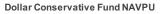
Fund Manager

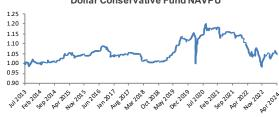
The Dollar Conservative Fund is managed by the Trust and Investments Group of BDO Unibank, Inc. (BDO), which is the financial services flagship of the SM Group of Companies, one of the most successful conglomerates spanning retail, mall operations, property, banking, hotels, convention and leisure facilities.

Today, BDO is multi-awarded by various leading financial institutions, which include Finance Asia, Alpha Southeast Asia, The Banker, The Asset, Asia Money, and the Asia CEO Awards.

FUND INFORMATION

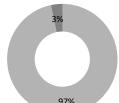
Inception Date: July 1, 2013 **BDO Trust & Investments Group** Fund Manager: Currency: US Dollar (USD) Valuation Schedule1: Daily 1.03160 Net Asset Value Per Unit (NAVPU): Lowest NAVPU (Oct. 21, 2022) 0.98350 Highest NAVPU (Aug. 11, 2020) 1.19870 Year to Date Return: -2.97% 3.16% Return Since Inception (from Jul. 1, 2013) -2.25% Year on Year Return: ¹The NAVPU of the Fund is computed daily beginning January 2014.





PORTFOLIO COMPOSITION

■ Gov't Securities ■ Cash and Cash Equivalents



PORTFOLIO MIX

PORTFOLIO LIMITS Fixed Income: 100%

Listed Equities: 0%

HOLDINGS

MATURITY	% OF PORTFOLIO
7/17/2028	24%
2/2/2030	23%
7/17/2033	16%
1/14/2029	13%
4/13/2033	8%
1/15/2032	6%
9/29/2032	6%
5/2/2024	3%
3/30/2026	2%
	7/17/2028 2/2/2030 7/17/2033 1/14/2029 4/13/2033 1/15/2032 9/29/2032 5/2/2024



Dollar Diversity Balanced Fund

Objective

The Dollar Diversity Balanced Fund aims to provide a diversify balanced Fund alms provide a diversified return from capital appreciation and income by investing in a mix of global equity funds, US Dollar denominated fixed income funds and US Dollar fixed income instruments

Client Suitability

This fund is suitable for individuals willing to rnis fund is suitable for individuals willing to accept moderate risk for their investment in exchange for moderate growth. Generally, these individuals are willing to accept possible loss on capital as long as the expected return over the medium to long term is significantly higher.

Fund Manager
The Dollar Diversity Balanced Fund is managed by the Trust and Investments Group of BDO Unibank, Inc. (BDO), which is the financial services flagship of the SM Group of Companies, one of the most successful conglomerates spanning retail, mall operations, property, banking, hotels, convention and leisure facilities.

Today, BDO is multi-awarded by various leading financial institutions, which include Finance Asia, Alpha Southeast Asia, The Banker, The Asset, Asia Money, and the Asia CEO Awards.

FUND INFORMATION

February 2, 2017 Inception Date: Fund Manager: **BDO Trust & Investments Group** US Dollar (USD) Currency: Valuation Schedule1: Daily Net Asset Value Per Unit (NAVPU): 1.17000 Lowest NAVPU (Mar. 19, 2020) 0.89190 Highest NAVPU (Jul. 14, 2021) 1.25540 Year to Date Return: 2.74% 17.00% Return Since Inception (from Feb. 2, 2017) Year on Year Return: 7.74% ¹The NAVPU of the Fund is computed daily beginning February 2017.

Dollar Diversity Balanced Fund NAVPU

PORTFOLIO COMPOSITION

■ Offshore Funds

■ Gov't Securities

■ Cash and Cash Equivalents



0.85

PORTFOLIO LIMITS

Fixed Income: 40% to 60% Offshore Funds: 40% to 60%

HOLDINGS	% of Portfolio
iShares MSCI ACWI UCITS ETF	42%
IShares Core S&P 500 UCITS ETF	10%
ROP 30	10%
ROP 33	10%
ROP 28N UITF	9%
ROP 29	8%
ROP 32	6%
Time Deposits and Cash Equivalents	2%
ROP 34	2%
ROP 26	1%



Dollar Diversity Growth Fund

Objective

The Dollar Diversity Growth Fund aims to provide a diversified return from capital appreciation and income by investing in a mix of foreign equities through global funds or exchange traded funds.

Client Suitability

This fund is suitable for individuals willing to accept high risk and volatility for their investment in expectation of higher growth potential. In the same light, these individuals are prepared for probable losses on their capital in order to maximize returns over the medium to long-term.

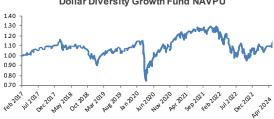
Fund Manager
The Dollar Diversity Growth Fund is managed by the Trust and Investments Group of BDO Unibank, Inc. (BDO), which is the financial services flagship of the SM Group of Companies, one of the most successful conglomerates spanning retail, mall operations, property, banking, hotels, convention and leisure facilities.

Today, BDO is multi-awarded by various leading financial institutions, which include Finance Asia, Alpha Southeast Asia, The Banker, The Asset, Asia Money, and the Asia CEO Awards.

FUND INFORMATION

Inception Date:	February 2, 2017
Fund Manager:	BDO Trust & Investments Group
Currency:	US Dollar (USD)
Valuation Schedule ¹ :	Daily
Net Asset Value Per Unit (NAVPU):	1.29290
Lowest NAVPU (Mar. 24, 2020)	0.74780
Highest NAVPU (Mar. 22, 2024)	1.32780
Year to Date Return:	5.07%
Return Since Inception (from Feb. 2, 2017)	29.29%
Year on Year Return:	18.64%
¹ The NAVPU of the Fund is computed daily beginning February 2017.	

Dollar Diversity Growth Fund NAVPU



PORTFOLIO COMPOSITION





■ Offshore Funds



PORTFOLIO LIMITS

Time Deposits and Money Markets: 0% to 20% Offshore Funds: 80% to 100%

HOLDINGS	% of Portfolio
iShares MSCI ACWI UCITS ETF	80%
IShares Core S&P 500 UCITS ETF	19%
INVESCO EQQQ	0%



Peso HealthTech Fund

Objective

The Peso HealthTech Fund aims to generate The Peso HealthTech Fund aims to generate superior risk-adjusted returns through capital appreciation and higher Peso value of the underlying funds over the medium to longer term investment horizon by investing in selected Exchange Traded Funds (ETFs)/pooled investment vehicles, which are focused in the Global Health Care and Global Technology, exchange Technology sectors.

Client Suitability

This Fund is suitable for individuals willing to accept high risk and volatility for their investment in expectation of higher growth potential. In the same light, these individuals are prepared to accept losses on their capital in order to maximize returns over the medium to long-term.

Fund Manager
The Peso HealthTech Fund is managed by the Trust and Investments
Group of BDO Unibank, Inc. (BDO), which is the financial services
flagship of the SM Group of Companies, one of the most successful
conglomerates spanning retail, mall operations, property, banking, hotels,
convention and leisure facilities.

Today, BDO is multi-awarded by various leading financial institutions, which include Finance Asia, Alpha Southeast Asia, The Banker, The Asset, Asia Money, and the Asia CEO Awards.

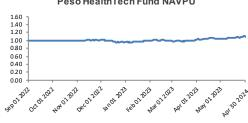
FUND INFORMATION

Inception Date:	September 1, 2022
Fund Manager:	BDO Trust & Investments Group
Currency:	Philippine Peso (PHP)
Valuation Schedule ¹ :	Daily
Net Asset Value Per Unit (NAVPU):	1.35230
Lowest NAVPU (Dec. 29, 2022)	0.95100
Highest NAVPU (Mar. 22, 2024)	1.36730
Year to Date Return:	10.23%
Return Since Inception (from Sep. 1, 2022)	35.23%
Year on Year Return:	29.69%
¹ The NAVPU of the Fund is computed daily beginning September 202	2.

■ Peso Fixed Income

■ Equity ETS

Peso HealthTech Fund NAVPU



PORTFOLIO COMPOSITION

PORTFOLIO MIX



PORTFOLIO LIMITS Fixed Income: 0% to 20% Equity ETFs: 80% to 100%

HOLDINGS	% of Portfolio
Blackrock (BGF) - World HealthScience	26%
iShares US Technology	26%
Blackrock (BGF) - World Tech	22%
INVESCO EQQQ NASDAQ	16%
Invesco QQQ	8%
BDO Instiutional Cash Reserve Fund	2%

BDO Life - Fund Statistics

RISK DISCLOSURE

Disclosure Statement

This document has been prepared by BDO Life Assurance Company, Inc. for information purposes only. This document is provided solely to you and may be legally privileged and/or confidential.

This material shall not constitute a commitment nor a solicitation/offer to sell. It does not intend to be the basis for your investment decision and/or action.

Data on past performance presented in the document/s is not an indication of future performance. Assumptions and calculations were presented as of the date indicated and are subject to change.

Accordingly you must independently assess the appropriateness of the product and the underlying funds before investing based on the potential advantages and the associated risks.

The value of any investment may fluctuate as a result of market changes. The various funds have different degrees of risk depending on the portfolio exposure and the investment strategy. As the underlying funds fluctuate in value, the policyholder may not get back the full amount he invested. For funds with higher volatility, the possibility of total loss is higher as the value of the investment may fall significantly in a short period of time.

BDO Life Assurance Company, Inc.

We protect®